GDIT/United States DoS Nonimmigrant Visa Instructions

Please read these instructions in their entirety. Failure to comply with these instructions may delay the processing of your U.S. Nonimmigrant Visa application.

To complete this application for a U.S. Nonimmigrant Visa, each applicant listed below must appear with supporting Visa application documents for an in-person interview at the U.S. Consular Section.

Please gather the documents for each applicant listed below. Have each of the applicants bring a copy of their individual instructions with them to the Consular Section interview.

Instructions for KUSUM KAJAL


Applicant Name KUSUM KAJAL

Visa Class F1 Student


DS-160 Number AA00EEOE1F

Passport Number V3548509

DS-160 Number



AA00EEOE1F



Passport Number

V3548509

You must appear for an in-person interview at the Consular Section. Please gather the documents listed below and bring them with you to your interview and a copy of these instructions.

In general, only Visa applicants with scheduled appointments are allowed to enter the Consular Section. Parents or legal guardians are allowed to accompany minor children. For special instructions concerning translators or caregivers, visit the Consular Section website.

All visitors to the Consular Section are screened by security personnel prior to entry. To learn more about the security precautions and restrictions please visit the Consular Section Web site at https://uk.usembassy.gov/visas/niv-london/ (<a href="https://uk.usembassy.go

Consular Section Interview Date: 24 March, 2025, 11:00 London local time

Consular Section Location: US Embassy London 33 Nine Elms Lane London SW11 7US

You have until 21 March, 2025, 12:00 London local time to cancel or reschedule your appointment. You can cancel or reschedule your appointment from the "Applicant Summary Page".

General Required Documents - For All Visa Types

The following documents are required for all visa types:

- 1. Current Passport valid for travel to the United States. The passport must be valid for at least six months beyond the period of stay in the United States (unless exempt by <u>country-specific</u> <u>agreements (https://www.cbp.gov/document/bulletins/six-month-club-update)</u>.)
- 2. Passport containing the most recently issued U.S. visa (if applicable).
- 3. Nonimmigrant Visa Application, Form DS-160 confirmation page.
- 4. Confirmation and Instructions page printed from this website
- 5. One 5 x 5 cm (2 x 2 inches) color photo taken within the last 6 months. Further details regarding Department of State photo guidelines can be found at: <u>https://travel.state.gov/content/travel/en/us-visas/visa-information-resources/photos.html</u> (<u>https://travel.state.gov/content/travel/en/us-visas/visa-information-resources/photos.html</u>).
- 6. Applicants who have a medical ineligibility or who have been denied entry, deported or overstayed must provide additional documents at the time of their visa interview. <u>Click on this link for a complete list of additional required documents to bring to the interview.</u> (<u>https://uk.usembassy.gov/visas/ineligibilities-and-waivers-2/</u>)

PLEASE NOTE:

If you have EVER been arrested, convicted, or cautioned you are required to furnish a police certificate from the ACPO Criminal Records Office. The Rehabilitation of Offenders Act does NOT apply to U.S. visa law and a spent conviction must be declared. Failure to present a police certificate at the time of your interview will delay the processing of your application. Click on this link for the complete list of additional required documents to bring to the interview. (https://uk.usembassy.gov/visas/ineligibilities-and-waivers-2/arrest-caution-conviction/)

If you are attending an appointment in person, you must bring original documents. If you are eligible to send your documents via courier, you must send your current valid passport and the prior passport containing the most recently issued U.S visa (if applicable), as well as the DS-160 confirmation page and copies of any other supporting documents. Please see the section below for a list of supporting documents required for each visa type.

(F) ACADEMIC OR LANGUAGE STUDENT

- Form I-20, Certificate of Eligibility for Nonimmigrant (F-1 or M-1) Student Status for Non-Academic, Language Students, and Vocational Studies. The applicant will need to submit a SEVIS generated Form, I-20, which was provided to the applicant by the applicant's school. The applicant and the school official must sign the I-20 form.
- The Student and Exchange Visa Information System (SEVIS) I-901 fee receipt. For additional information about who is required pay this fee, please see SEVP on the Web at <u>http://www.fmjfee.com (http://www.fmjfee.com)</u>.

When attending an in-person consular interview, additional documents may be requested to establish if you are qualified for the visa. If you qualify for NOT attending an in-person consular interview, submit only the required documents specifically listed on the instruction page.

For example, additional requested documents for an in-person interview may include evidence of:

• The purpose of your trip

- · Your intent to depart the United States after your trip; and/or
- Your ability to pay all the costs of your trip.
- Evidence of your employment and/or family ties may be sufficient to show the purpose of your trip and your intent to return to your home country.
- If you cannot cover all the costs for your trip, you may show evidence that another person will cover some or all of the costs for your trip.

Issuance Fee

Nationals of certain countries are required to pay an issuance fee in order for an approved visa to be issued. Fees are based upon reciprocity and are determined based on your nationality and visa class. To see if you have to pay the issuance (reciprocity) fee, please visit https://travel.state.gov/content/travel/en/us-visas/Visa-Reciprocity-and-Civil-Documents-by-Country.html (https://travel.state.gov/content/travel/en/us-visas/Visa-Reciprocity-and-Civil-Documents-by-Country.html)

If you are required to pay the issuance (reciprocity) fee, you will be advised concerning method of payment if your application is successful.

Document Return


Delivery Type: Delivery Address: Point-of-Sale Delivery89 Chancery Lane London, WC2A 1EU United Kingdom

You only have until 24 March, 2025, 06:00 local time to change the location where your visa documents will be delivered. After the time indicated above, the option to change the courier location will be deactivated from your account and at this point no courier changes will be allowed.


Instructions for RAMAN FNU

Applicant NameRAMAN FNUVisa ClassF2 Spouse or Child of an F1DS-160 NumberAA00EEOFETPassport NumberV3537429

DS-160 Number



AA00EEOFET



Passport Number

V3537429

You must appear for an in-person interview at the Consular Section. Please gather the documents listed below and bring them with you to your interview and a copy of these instructions.

In general, only Visa applicants with scheduled appointments are allowed to enter the Consular Section. Parents or legal guardians are allowed to accompany minor children. For special instructions concerning translators or caregivers, visit the Consular Section website.

All visitors to the Consular Section are screened by security personnel prior to entry. To learn more about the security precautions and restrictions please visit the Consular Section Web site at https://uk.usembassy.gov/visas/niv-london/ (<a href="https://uk.usembassy.go

Consular Section Interview Date: 24 March, 2025, 11:00 London local time

Consular Section Location: US Embassy London 33 Nine Elms Lane London SW11 7US

You have until 21 March, 2025, 12:00 London local time to cancel or reschedule your appointment. You can cancel or reschedule your appointment from the "Applicant Summary Page".

General Required Documents - For All Visa Types

The following documents are required for all visa types:

- 1. Current Passport valid for travel to the United States. The passport must be valid for at least six months beyond the period of stay in the United States (unless exempt by <u>country-specific</u> <u>agreements (https://www.cbp.gov/document/bulletins/six-month-club-update)</u>.)
- 2. Passport containing the most recently issued U.S. visa (if applicable).
- 3. Nonimmigrant Visa Application, Form DS-160 confirmation page.
- 4. Confirmation and Instructions page printed from this website
- 5. One 5 x 5 cm (2 x 2 inches) color photo taken within the last 6 months. Further details regarding Department of State photo guidelines can be found at: <u>https://travel.state.gov/content/travel/en/us-visas/visa-information-resources/photos.html</u> (<u>https://travel.state.gov/content/travel/en/us-visas/visa-information-resources/photos.html</u>).
- 6. Applicants who have a medical ineligibility or who have been denied entry, deported or overstayed must provide additional documents at the time of their visa interview. <u>Click on this link for a complete list of additional required documents to bring to the interview.</u> (<u>https://uk.usembassy.gov/visas/ineligibilities-and-waivers-2/</u>)

PLEASE NOTE:

If you have EVER been arrested, convicted, or cautioned you are required to furnish a police certificate from the ACPO Criminal Records Office. The Rehabilitation of Offenders Act does NOT apply to U.S. visa law and a spent conviction must be declared. Failure to present a police certificate at the time of your interview will delay the processing of your application. Click on this link for the complete list of additional required documents to bring to the interview. (https://uk.usembassy.gov/visas/ineligibilities-and-waivers-2/arrest-caution-conviction/)

If you are attending an appointment in person, you must bring original documents. If you are eligible to send your documents via courier, you must send your current valid passport and the prior passport containing the most recently issued U.S visa (if applicable), as well as the DS-160 confirmation page and copies of any other supporting documents. Please see the section below for a list of supporting documents required for each visa type.

(F) ACADEMIC OR LANGUAGE STUDENT

- Form I-20, Certificate of Eligibility for Nonimmigrant (F-1 or M-1) Student Status for Non-Academic, Language Students, and Vocational Studies. The applicant will need to submit a SEVIS generated Form, I-20, which was provided to the applicant by the applicant's school. The applicant and the school official must sign the I-20 form.
- The Student and Exchange Visa Information System (SEVIS) I-901 fee receipt. For additional information about who is required pay this fee, please see SEVP on the Web at <u>http://www.fmjfee.com (http://www.fmjfee.com)</u>.

When attending an in-person consular interview, additional documents may be requested to establish if you are qualified for the visa. If you qualify for NOT attending an in-person consular interview, submit only the required documents specifically listed on the instruction page.

For example, additional requested documents for an in-person interview may include evidence of:

• The purpose of your trip

- · Your intent to depart the United States after your trip; and/or
- Your ability to pay all the costs of your trip.
- Evidence of your employment and/or family ties may be sufficient to show the purpose of your trip and your intent to return to your home country.
- If you cannot cover all the costs for your trip, you may show evidence that another person will cover some or all of the costs for your trip.

Issuance Fee

Nationals of certain countries are required to pay an issuance fee in order for an approved visa to be issued. Fees are based upon reciprocity and are determined based on your nationality and visa class. To see if you have to pay the issuance (reciprocity) fee, please visit https://travel.state.gov/content/travel/en/us-visas/Visa-Reciprocity-and-Civil-Documents-by-Country.html (https://travel.state.gov/content/travel/en/us-visas/Visa-Reciprocity-and-Civil-Documents-by-Country.html)

If you are required to pay the issuance (reciprocity) fee, you will be advised concerning method of payment if your application is successful.

Document Return

Delivery Type: Delivery Address: Point-of-Sale Delivery89 Chancery Lane London, WC2A 1EU United Kingdom

You only have until 24 March, 2025, 06:00 local time to change the location where your visa documents will be delivered. After the time indicated above, the option to change the courier location will be deactivated from your account and at this point no courier changes will be allowed.