# **Appointment Confirmation**

### PRIMARY APPLICANT DETAILS

Appointment(s) Made By:	
Number of Applicants:	SUKHPREET SINGH JASWAL
	1
Passport Number:	
	****6052 👁
Visa Class:	
	F-1
Visa Category:	Students
Visa Priority:	
	English
DS-160 Confirmation Number:	
	AA00EADYIF
OFC APPOINTMENT	DETAILS
Number of OFC Appointments:	
	1
OFC Appointment Number:	
	1
Applicant Name:	
	SUKHPREET SINGH JASWAL
Embassy/Consulate/OFC:	
Street Address:	MUMBAI VAC
	Parinee Crescenzo, 101, 1st Floor,A Wing
Street Address Cont.:	
	G Block, Bandra Kurla Complex
City, Postal Code:	Bandra East, Mumbai, 400051
OFC Appointment Date: (MM/DD/YYYY)	Bandra East, Mumbal, 400031
	4/28/2025 10:00:00 AM
CONSULAR APPOINTME	NT DETAILS:

Number of Consular Appointments:

SUKHPREET SINGH JASWAL

**Embassy/Consulate/OFC:** 

#### Street Address:

**Applicant Name:** 

U.S.Consulate General Mumbai, C-49, G-Block

Bandra Kurla Complex, Opp.Trident Hotel, Bandra East.

**City, Postal Code:** 

**Street Address Cont.:** 

Consular Appointment Date: (MM/DD/YYYY)

4/29/2025 10:00:00 AM

Mumbai, 400051

# DELIVERY INFORMA

**Applicant Name:** 

SUKHPREET SINGH JASWAL

**Premium Location** 

**Document Delivery Type:** 

Location Name:

Address 1:

Address 2:

Plot no. 178- 178A, Industrial & Business Park, Phase - I,

Chandigarh-(Premium Pickup location-Courier Fee Rs 850/-)

Elante Offices, Entry from Gate No. 3, Unit no. B 208, 2nd Floor, B Block,

City:

160002

### MRV FEE PAYMENTS

#### **Applicant Name:**

Amount:

SUKHPREET SINGH JASWAL

INDG6M8W8H8-1

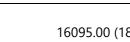
16095.00 (185.00 USD)

BARCODES

**Applicant Name:** 

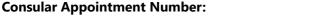
SUKHPREET SINGH JASWAL







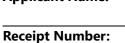




1

MUMBAI

Postal Code:



DS-160:







## INSTRUCTIONS

#### MUMBAI

#### Changes to Visa Rescheduling Process with effect from January 1, 2025

To make sure everyone has a fair chance at getting a visa interview appointment and to reduce wait times, we are making some changes.

Starting January 1, 2025, you can still schedule your first nonimmigrant visa appointment at the location of your choice. If you need to reschedule for any reason, you will be able to do that one time.

If you miss your appointment or need to reschedule a second time, you will need to repay your visa fee to book a new appointment. Since wait times are long, please make sure you can attend on the date you have selected.

These changes will make it easier and faster for everyone to get appointments. We encourage applicants to attend their scheduled appointments to keep the process efficient and fair for everyone.

You have scheduled an appointment for a non-immigrant visa to the U.S. Most applicants will have an appointment at the Visa Application Center (VAC), followed by an appointment at the Embassy or Consulate. Please carefully review the important information below. Coming prepared will ensure you the best service possible.

#### **Guidelines on COVID-19**

- Applicants will be subjected to body temperature check to assess their health conditions before entering the Visa Application Center.
- Applicants showing COVID-19 symptoms (including fever higher than 37.3 degrees Celsius/99.14 degrees Fahrenheit , cough and/or difficulty in breathing) will be asked to reschedule their appointments to another day.
- Applicants without wearing face mask will not be serviced at the Visa Application Center.
- We advise applicants to use Sanitizer before entering the Visa Application Center.
- Applicants are requested to follow social distancing norms at all times during the process of your visa application.
- By standers and persons accompanying applicants may not be allowed to stand near the Visa Application Center due to social distancing norms.

#### 

#### What documents do I need to bring?

- Appointment confirmation letter
- Your current passport and most recently expired passport
- Print out of the DS-160 confirmation page
- Supporting documents for your application, as applicable. Refer link : https://ustraveldocs.com/in/en/step-1#visa-types ("https://ustraveldocs.com/in/en/step-1#visa-types")
- Documents and photographs for any children under age 14

#### Important notice regarding DS-160 Online Non-immigrant Visa Application/Confirmation page

When booking your visa appointment, you must ensure that you, or your representative, submit a properly completed DS-160 form (online visa application).

If you booked your appointment after November 15, 2023, with an improperly filled DS-160 OR you have made minor corrections to your DS-160, you must bring the confirmation page from the original DS-160 AND the corrected DS-160 to your VAC or document drop-off appointment. If you do not appear with both confirmation pages, you will be required to reschedule your appointment.

#### How will I collect my visa once it is issued?

Your appointment letter lists the pick-up location you chose when making the appointment. If your visa is approved, you will receive an SMS and email when the passport is ready to be collected. To collect your passport, you must bring an original and photocopy of government-issued photo ID. Information on how to change your pick-up location or authorize someone else to collect your passport is available at:

https://ustraveldocs.com/in/en/collection-locations ("https://ustraveldocs.com/in/en/collection-locations"). Note : The U.S. Embassy/ Consulates in India offer free document pickup/submission services at the OFC where the Embassy/Consulate is located. Applicants collecting/submitting documents from any other locations will need to pay a nominal fee of Rs 850/- per individual at the time of pickup/submission.

#### 

**Important Note**: Please note that passports not collected within 14 working days from 11 Visa Application Centers or within 7 working days from 22 Blue Dart locations will be RETURNED to the respective U.S. Embassy/Consulate.

#### What items can I bring?

You should bring only the required documents in an unsealed transparent plastic bag or folder. Mobile phones and most purses/bags are not permitted. We do not provide a facility for storage of any items. The following items are prohibited:

- Battery-operated or electronic devices such as mobile phones, electronic key fob (for vehicle, etc.), smart watches, digital diaries, pagers, cameras, audio/video cassettes, compact discs, MP3s, floppy disks, flash drives, memory sticks, Blue Tooth devices, laptop or tablet computers and portable music players
- Large shoulder bags/purses, travel bags, backpacks, briefcases or suitcases. Only bags that can be carried by hand will be permitted like unsealed plastic bags containing application-related papers , small cloth bags and zip folders
- Food or drink items
- Cosmetics (including, but not limited to, spray perfume/cologne and talcum/baby powder)
- Sealed envelopes or packages
- Flammable items such as Cigarettes, cigars, match boxes, lighters
- Sharp objects, including scissors, pocketknives ,pen knives or nail files
- Weapons, weapon-like objects, or explosive material of any kind
- Long Handled Umbrella's (longer than 40 cm when closed)

Note: This list of prohibited items is not exhaustive. Other items may be prohibited at the discretion of security staff. All visitors will be screened with handheld or walk-through metal detectors. These are safe for all individuals, including pregnant women and those with cardiac pacemakers.

#### Who should come to the appointment?

Only visa applicants may attend the appointment. Friends, relatives, attorneys, business contacts, and other individuals without an appointment may not enter the building, except:

-Applicants under age 18 may be accompanied by a parent or guardian, if desired.

-Applicants with disabilities may be accompanied by a caretaker, helper, or interpreter.

#### Should my children come?

Children under the age of 14 do not need to appear in person to apply for a visa. If you are also applying for a visa, you may carry your child's application documents with you, along with one photograph of the child on white background (2 x 2 inches or 51 x 51 mm) in size. Further photo specifications are available: https://ustraveldocs.com/in/en/step-2#photos-and-fingerprints ("https://ustraveldocs.com/in/en/step-2#photos-and-fingerprints").

#### When should I arrive?

You should arrive at exactly the time of your appointment; you will not be permitted to enter the facility before

the time listed on your appointment letter.

#### What else do I need to know?

Answers to other frequently asked questions can be found at https://ustraveldocs.com/in/en/generalinformation#faqs ("https://ustraveldocs.com/in/en/general-information#faqs"). To reach a customer service representative via email, please write to support-india@usvisascheduling.com ("mailto:supportindia@ustraveldocs.com") or call +91 022-62011000.If you are calling from U.S., you can reach us on +1 703 520 2239. There is no public information window at the Visa Application Center (VAC) or Embassy/Consulate. Please note parking facility is not provided at the Embassy/Consulate and Visa Application Center. Please make alternate arrangements for your vehicle if you are planning on parking in the immediate area.

#### **MUMBAI VAC**

Return to top